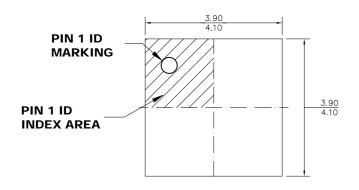
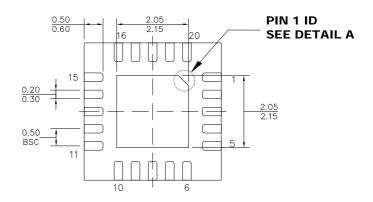
## PACKAGE OUTLINE DRAWING FOR 20L QFN (4X4mm) MF-PO-D-0202 revision 0.0



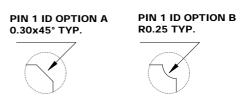


## **TOP VIEW**

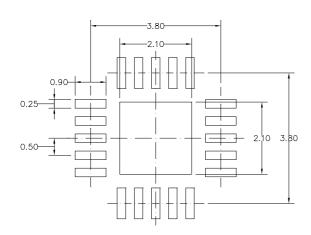
**BOTTOM VIEW** 



**SIDE VIEW** 



**DETAIL A** 



## **RECOMMENDED LAND PATTERN**

## **NOTE:**

- 1) ALL DIMENSIONS ARE IN MILLIMETERS.
- 2) EXPOSED PADDLE SIZE DOES NOT INCLUDE MOLD FLASH.
- 3) LEAD COPLANARITY SHALL BE 0.10 MILLIMETERS MAX.
- 4) JEDEC REFERENCE IS MO-220
- 5) DRAWING IS NOT TO SCALE.